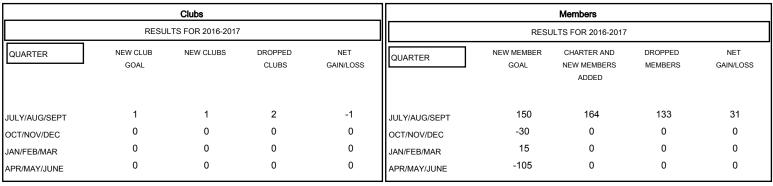


## MONTHLY MEMBERSHIP PROGRESS REPORT

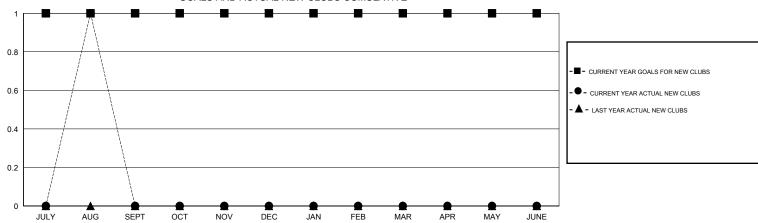
District 320 E

Results as of: 8/31/2016

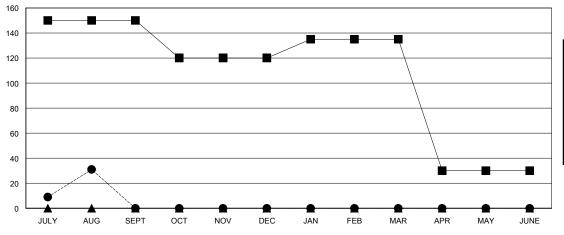
## GMT: OPEN LOCATION INDIA GMT CA 6



## GOALS AND ACTUAL NEW CLUBS CUMULATIVE



## GOALS AND ACTUAL MEMBERS CUMULATIVE



-■-	CURRENT YEAR GOALS FOR NEW
MEMB	EDS.

- CURRENT YEAR ACTUAL MEMBERS

- ▲ - LAST YEAR ACTUAL MEMBERS

DROPPED CLUBS: 2	
DROPPED MEMBERS	
DECEASED	2
CLUB CANCELLED	17
OTHER	114
TOTAL	133

22 CLUBS OF 58 ADDED 1 OR MORE NEW MEMBERS	GENDER DISTRIBU MALE FEMALE	TION 1,723 (70.93%) 706 (29.07%)	
CLICK HERE FOR HEALTH ASSESSMENT DATA	FAMILY UNIT MEMBERS HEAD OF HOUSEHOLD		1,552 635

NON-HEAD OF HOUSEHOLD

917